

LOCATION

6033 NE Win Sivers Drive in Portland, Oregon

AVAILABLE SPACE

2,180 SF

RENTAL RATE COMMENTS

\$26.00/SF/YR, NNN (NNN = \$7.96/SF includes garbage and water)

- $\bullet$  Just east of I-205 off NE Airport Way with easy access to I-205 and Marine Drive.
- Located at a signalized intersection in a high employment area with limited restaurants and services. Nearby major employers include Danner Factory Store, Leatherman Tool Group, Johnstone Supply, Pixis Laboratories, Platt Electric Supply, Made in Oregon Corporate Office and Kaiser Permanente NW Reginal Lab.
- Nearby retailers, restaurants and hotels include: Home Depot, Michaels, Burger King, McDonald's, Shilo Inns, Fairfield Inn & Suites by Marriott, Homewood Suites, Clarion Hotel, SpringHill Suites by Marriott and Comfort Suites.

3 MILE

5 MII F

TRAFFIC COUNTS
DEMOGRAPHICS

I-205 - 149,470 ADT (18) | NE Airport Way - 28,260 ADT (18)

		O IIIILL	O MILE
Estimated Population 2019	3,980	76,019	320,371
Population Forecast 2024	4,075	79,122	334,679
Average HH Income	\$46,604	\$77,163	\$82,663
Employees	10,533	44,803	144,241

1 MII F

Source: Regis - SitesUSA (2019)



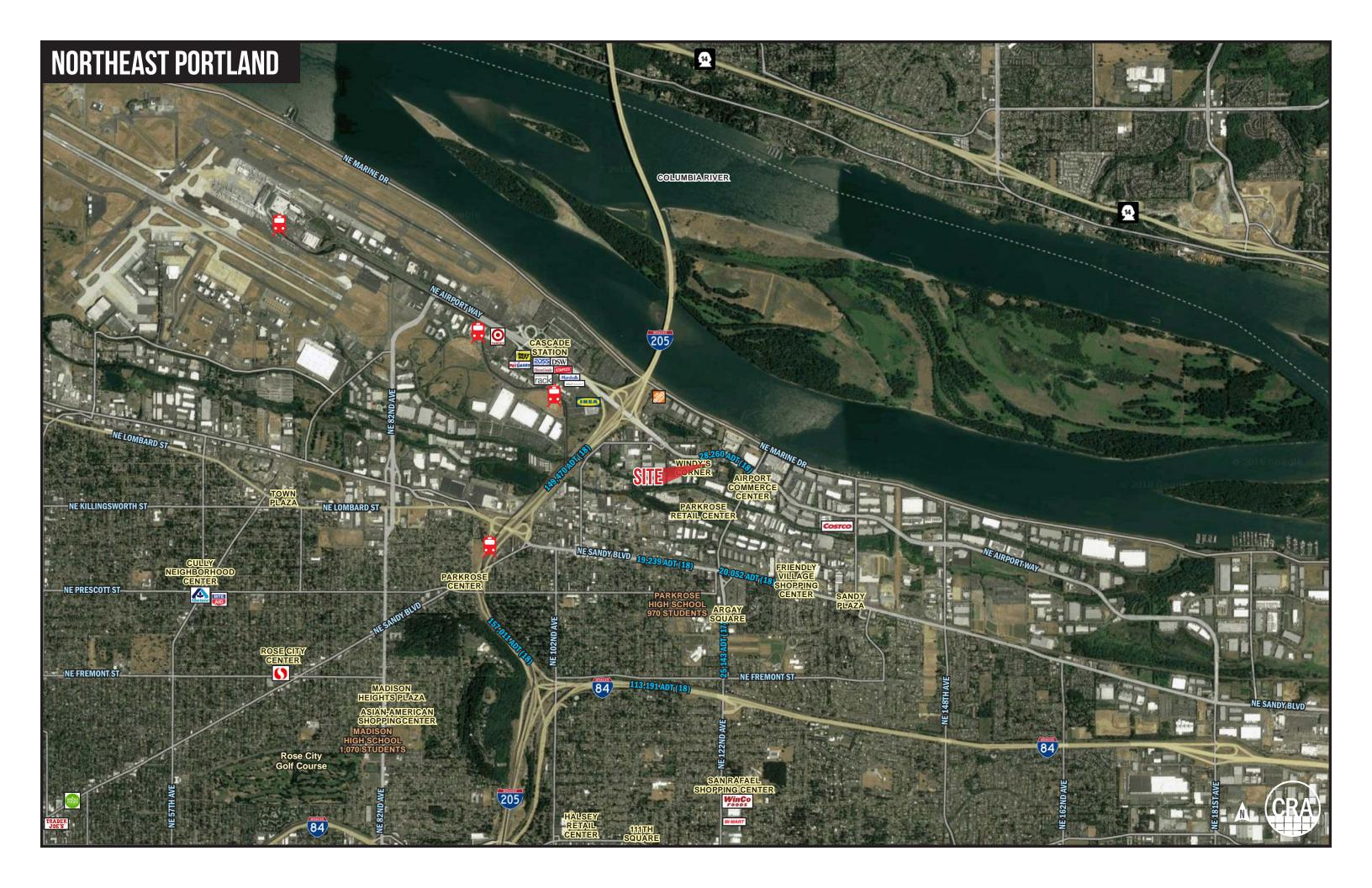
**GEORGE MACOUBRAY** | george@cra-nw.com **NICK STANTON**| nick@cra-nw.com

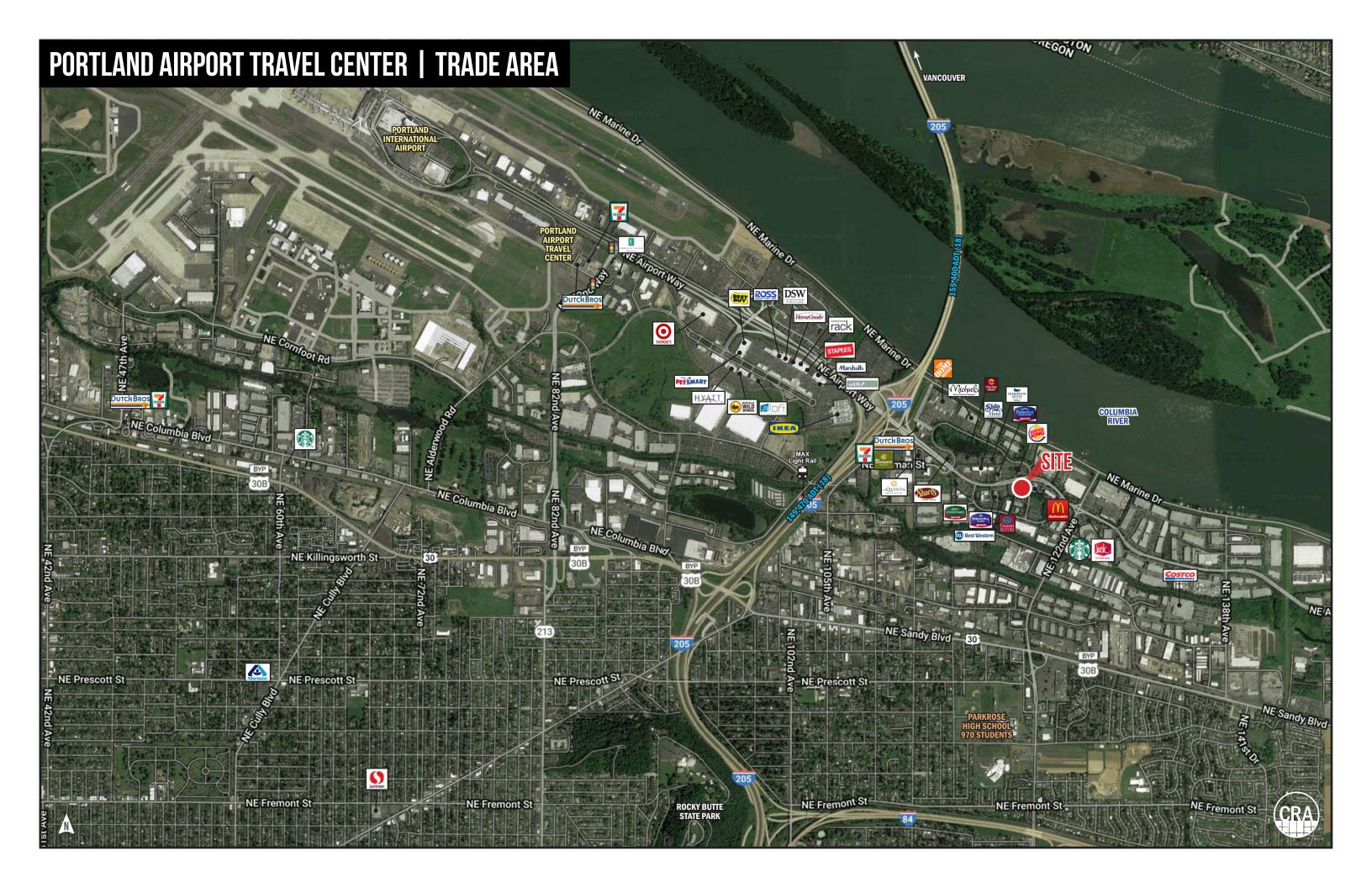
503.274.0211

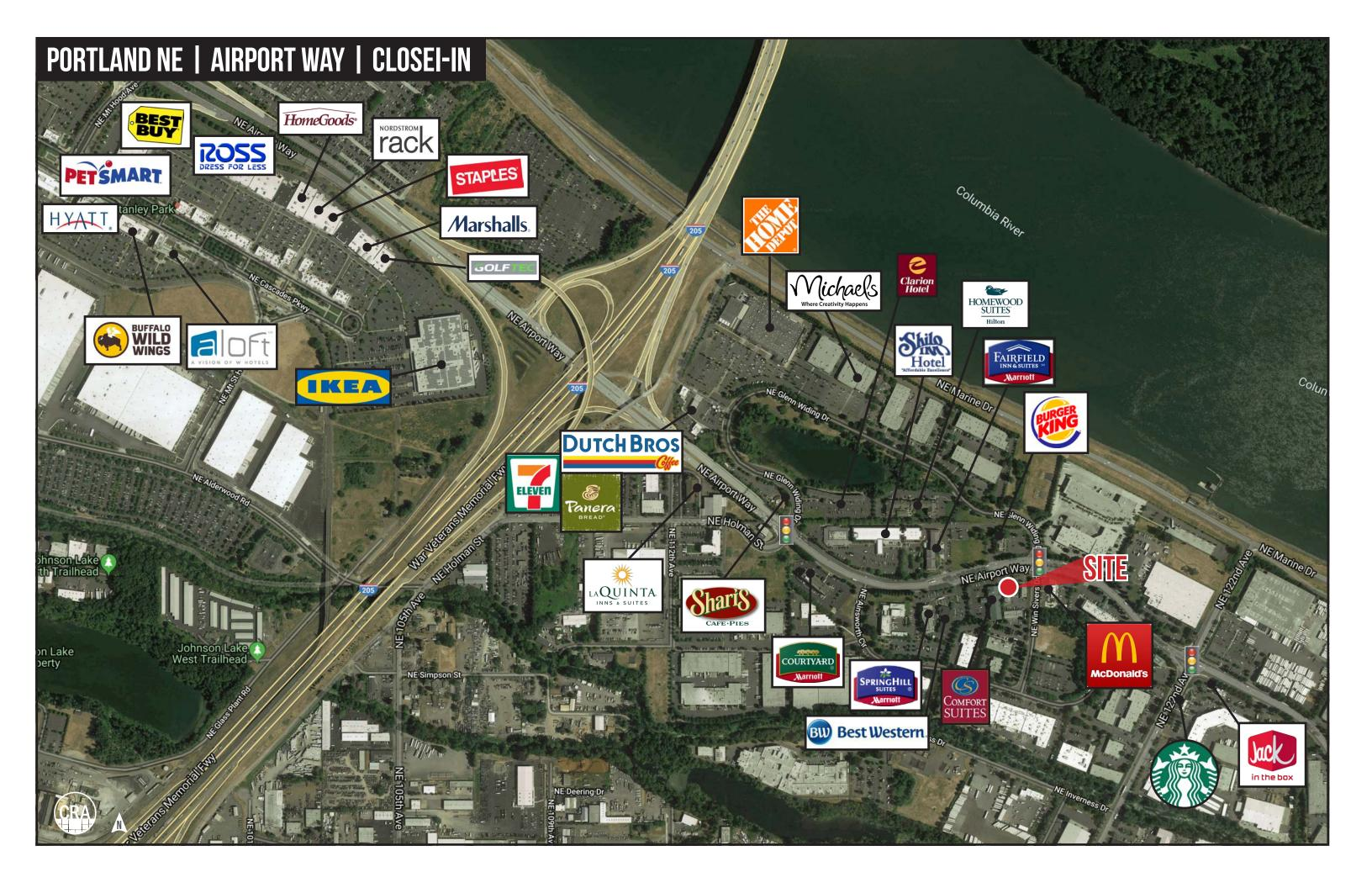
Commercial Realty Advisors NW, LLC 733 SW Second Avenue, Suite 200

Portland, Oregon 97204 www.cra-nw.com Licensed brokers in Oregon & Washington

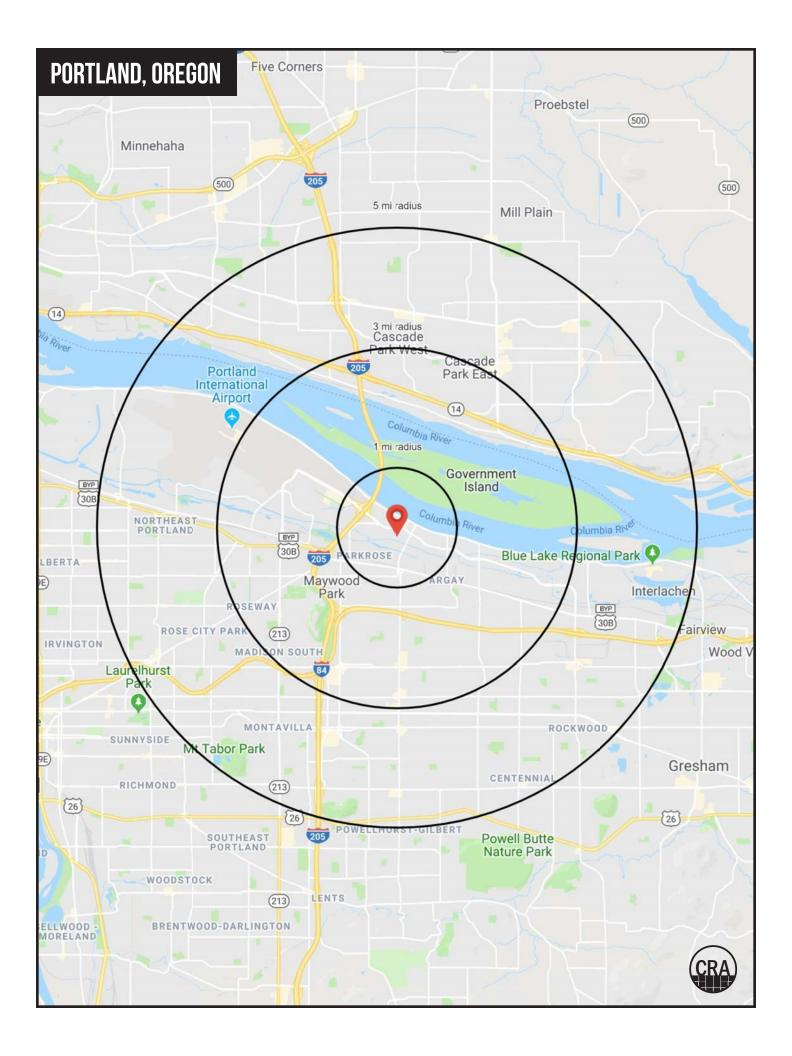
The information herein has been obtained from sources we deem reliable. We do not, however, guarantee its accuracy. All information should be verified prior to purchase/leasing. View the Real Estate Agency Pamphlet by visiting our website, www.cra-nw.com/real-estate-agency-pamphlet/. CRA PRINTS WITH 30% POST-CONSUMER, RECYCLED-CONTENT MATERIAL







# WINDY'S CORNER | SITE PLAN NE AIRPORT WAY plaid pantry PORTS BAR & RESTAURANT CHINA WOK SalonCentric AVAILABLE plaid pantry **AVAILABLE** BLDG 6039 3,241 SF NEWIN SIVERS DRIVE 2,180 SF BLDG 6033AB CHINA WOK . BLDG 6033CD 2,551 SF BLDG 6001A 3,437 SF **OSalonCentric** BLDG 6001B 3,010 SF



# **FULL PROFILE**

## 2000-2010 Census, 2019 Estimates with 2024 Projections

Calculated using Weighted Block Centroid from Block Groups



Lat/Lon: 45.5668/-122.5384

				RF1
	y's Corner and, OR 97220	1 mi radius	3 mi radius	5 mi radius
	2019 Estimated Population	3,980	76,019	320,371
l z	2024 Projected Population	4,075	79,122	334,679
ΙĔ	2010 Census Population	3,647	70,224	294,150
3	2000 Census Population	3,472	66,801	266,247
POPULATION	Projected Annual Growth 2019 to 2024	0.5%	0.8%	0.9%
-	Historical Annual Growth 2000 to 2019	0.8%	0.7%	1.1%
	2019 Estimated Households	1,298	30,633	125,562
DS	2024 Projected Households	1,370	32,586	133,416
ноиѕеногрѕ	2010 Census Households	1,162	28,109	114,388
SE	2000 Census Households	1,180	26,517	103,490
OU!	Projected Annual Growth 2019 to 2024	1.1%	1.3%	1.3%
Ĭ	Historical Annual Growth 2000 to 2019	0.5%	0.8%	1.1%
	2019 Est. Population Under 10 Years	10.5%	10.2%	11.6%
	2019 Est. Population 10 to 19 Years	11.7%	10.6%	11.3%
	2019 Est. Population 20 to 29 Years	17.1%	11.9%	12.8%
ш	2019 Est. Population 30 to 44 Years	25.6%	21.5%	23.5%
AGE	2019 Est. Population 45 to 59 Years	20.0%	19.6%	19.5%
	2019 Est. Population 60 to 74 Years	11.3%	16.9%	14.8%
	2019 Est. Population 75 Years or Over	3.8%	9.4%	6.6%
	2019 Est. Median Age	34.8	41.8	38.3
S	2019 Est. Male Population	57.0%	49.0%	49.1%
STATUS IDER	2019 Est. Female Population	43.0%	51.0%	50.9%
STA	2019 Est. Never Married	47.4%	33.9%	35.2%
'AL STAT GENDER	2019 Est. Now Married	22.1%	40.7%	41.8%
AIT/ & G	2019 Est. Separated or Divorced	27.5%	19.0%	17.7%
MARITAL & GEN	2019 Est. Widowed	3.0%	6.4%	5.3%
	2019 Est. HH Income \$200,000 or More	0.3%	4.0%	5.2%
	2019 Est. HH Income \$150,000 to \$199,999	3.4%	5.7%	6.5%
	2019 Est. HH Income \$100,000 to \$149,999	10.0%	17.0%	16.2%
	2019 Est. HH Income \$75,000 to \$99,999	13.2%	15.0%	14.2%
	2019 Est. HH Income \$50,000 to \$74,999	20.6%	18.5%	19.0%
Ā	2019 Est. HH Income \$35,000 to \$49,999	16.3%	13.4%	12.9%
INCOME	2019 Est. HH Income \$25,000 to \$34,999	9.0%	8.1%	8.0%
≝	2019 Est. HH Income \$15,000 to \$24,999	11.5%	8.3%	8.5%
	2019 Est. HH Income Under \$15,000	15.7%	10.0%	9.6%
	2019 Est. Average Household Income	\$46,604	\$77,163	\$82,663
	2019 Est. Median Household Income	\$49,500	\$65,347	\$68,352
	2019 Est. Per Capita Income	\$18,260	\$31,449	\$32,641
	2019 Est. Total Businesses	736	3,619	13,711
	2019 Est. Total Employees	10,533	44,803	144,241

# **FULL PROFILE**

## 2000-2010 Census, 2019 Estimates with 2024 Projections

Calculated using Weighted Block Centroid from Block Groups



Lat/Lon: 45.5668/-122.5384

				RF1	
Wind	y's Corner	1 mi radius	3 mi radius	5 mi radius	
Portl	Portland, OR 97220				
	2019 Est. White	54.8%	66.4%	69.7%	
1	2019 Est. Black	15.7%	8.3%	6.7%	
RACE	2019 Est. Asian or Pacific Islander	9.9%	13.1%	11.0%	
≥	2019 Est. American Indian or Alaska Native	1.5%	1.0%	1.0%	
	2019 Est. Other Races	18.2%	11.2%	11.6%	
ပ	2019 Est. Hispanic Population	835	9,171	42,419	
HISPANIC	2019 Est. Hispanic Population	21.0%	12.1%	13.2%	
	2024 Proj. Hispanic Population	21.1%	12.4%	13.6%	
豆	2010 Hispanic Population	21.9%	11.7%	12.6%	
	2019 Est. Adult Population (25 Years or Over)	2,785	56,221	229,496	
er)	2019 Est. Elementary (Grade Level 0 to 8)	5.6%	4.4%	4.7%	
TION or Older)	2019 Est. Some High School (Grade Level 9 to 11)	11.2%	5.2%	5.6%	
EDUCATION ults 25 or Ok	2019 Est. High School Graduate	27.0%	23.3%	22.3%	
JC/	2019 Est. Some College	26.1%	25.8%	24.1%	
EDUCA (Adults 25	2019 Est. Associate Degree Only	9.4%	9.2%	8.6%	
be	2019 Est. Bachelor Degree Only	15.3%	21.1%	22.1%	
	2019 Est. Graduate Degree	5.4%	10.8%	12.6%	
(J)	2019 Est. Total Housing Units	1,330	31,392	128,288	
HOUSING	2019 Est. Owner-Occupied	29.3%	59.3%	55.7%	
Since	2019 Est. Renter-Occupied	68.4%	38.3%	42.1%	
Ĭ	2019 Est. Vacant Housing	2.4%	2.4%	2.1%	
Ŋ,	2019 Homes Built 2010 or later	2.1%	2.9%	4.3%	
BY YEAR	2019 Homes Built 2000 to 2009	4.9%	6.9%	9.4%	
≿	2019 Homes Built 1990 to 1999	12.1%	14.6%	14.2%	
1 🗒	2019 Homes Built 1980 to 1989	13.9%	11.9%	10.2%	
MES BUILT	2019 Homes Built 1970 to 1979	24.3%	16.0%	14.6%	
l Si	2019 Homes Built 1960 to 1969	10.9%	9.5%	8.9%	
🖁	2019 Homes Built 1950 to 1959	6.1%	14.6%	12.4%	
호	2019 Homes Built Before 1949	23.3%	21.2%	23.9%	
	2019 Home Value \$1,000,000 or More	1.4%	1.4%	1.6%	
	2019 Home Value \$500,000 to \$999,999	15.6%	16.2%	23.0%	
	2019 Home Value \$400,000 to \$499,999	10.7%	16.3%	16.6%	
(0	2019 Home Value \$300,000 to \$399,999	34.1%	34.2%	29.3%	
HOME VALUES	2019 Home Value \$200,000 to \$299,999	31.2%	29.8%	27.1%	
AL	2019 Home Value \$150,000 to \$199,999	8.1%	4.2%	4.5%	
Ш	2019 Home Value \$100,000 to \$149,999	1.9%	1.4%	1.6%	
O	2019 Home Value \$50,000 to \$99,999	2.3%	1.1%	1.0%	
I	2019 Home Value \$25,000 to \$49,999	2.3%	1.0%	1.1%	
	2019 Home Value Under \$25,000	0.4%	1.5%	1.7%	
	2019 Median Home Value	\$322,208	\$345,192	\$369,891	
	2019 Median Rent	\$879	\$1,017	\$1,036	

# **FULL PROFILE**

## 2000-2010 Census, 2019 Estimates with 2024 Projections

Calculated using Weighted Block Centroid from Block Groups



Lat/Lon: 45.5668/-122.5384

R	F	1

This report was produced using data from private and government sources deemed to be reliable. The information herein is provided without representation or warranty.

				RF1
Wind	y's Corner	1 mi radius	3 mi radius	5 mi radius
Portl	and, OR 97220	i iiii iaulus	3 IIII Taulus	5 IIII raulus
LABOR FORCE	2019 Est. Labor Population Age 16 Years or Over	3,319	63,523	261,187
	2019 Est. Civilian Employed	56.4%	60.2%	63.2%
	2019 Est. Civilian Unemployed	1.6%	2.1%	2.6%
	2019 Est. in Armed Forces	-	-	0.1%
ĕ	2019 Est. not in Labor Force	42.0%	37.6%	34.1%
₹	2019 Labor Force Males	57.9%	48.4%	48.6%
	2019 Labor Force Females	42.1%	51.6%	51.4%
	2019 Occupation: Population Age 16 Years or Over	1,871	38,260	164,976
	2019 Mgmt, Business, & Financial Operations	13.1%	14.4%	14.9%
	2019 Professional, Related	11.0%	21.9%	23.5%
OCCUPATION	2019 Service	18.3%	17.3%	18.9%
ΑT	2019 Sales, Office	24.4%	24.6%	21.9%
Ϋ́	2019 Farming, Fishing, Forestry	0.3%	0.6%	0.5%
၁၁င	2019 Construction, Extraction, Maintenance	11.9%	7.6%	7.2%
	2019 Production, Transport, Material Moving	21.1%	13.7%	13.2%
	2019 White Collar Workers	48.4%	60.8%	60.2%
	2019 Blue Collar Workers	51.6%	39.2%	39.8%
z	2019 Drive to Work Alone	61.0%	65.9%	65.4%
TRANSPORTATION TO WORK	2019 Drive to Work in Carpool	12.5%	10.6%	10.0%
₹¥	2019 Travel to Work by Public Transportation	11.0%	9.3%	9.6%
Š≥	2019 Drive to Work on Motorcycle	0.1%	0.4%	0.3%
합	2019 Walk or Bicycle to Work	9.2%	6.0%	6.4%
₽	2019 Other Means	2.0%	0.7%	0.7%
⊢	2019 Work at Home	4.2%	7.1%	7.5%
JE V	2019 Travel to Work in 14 Minutes or Less	14.3%	16.7%	18.2%
TIME	2019 Travel to Work in 15 to 29 Minutes	40.9%	39.8%	38.8%
RAVEL	2019 Travel to Work in 30 to 59 Minutes	25.7%	30.1%	31.2%
<b>4</b>	2019 Travel to Work in 60 Minutes or More	9.8%	9.0%	9.3%
F	2019 Average Travel Time to Work	23.6	24.8	24.6
	2019 Est. Total Household Expenditure	\$54.09 M	\$1.79 B	\$7.67 B
ш	2019 Est. Apparel	\$1.89 M	\$62.65 M	\$270.27 M
Ä	2019 Est. Contributions, Gifts	\$2.83 M	\$100.22 M	\$432.15 M
=	2019 Est. Education, Reading	\$1.55 M	\$54.95 M	\$242.34 M
🖺	2019 Est. Entertainment	\$2.94 M	\$100.52 M	\$431.68 M
Ä	2019 Est. Food, Beverages, Tobacco	\$8.53 M	\$276.81 M	\$1.18 B
监	2019 Est. Furnishings, Equipment	\$1.83 M	\$62.62 M	\$268.56 M
CONSUMER EXPENDITURE	2019 Est. Health Care, Insurance	\$4.99 M	\$166.27 M	\$703.36 M
NS I	2019 Est. Household Operations, Shelter, Utilities	\$17.95 M	\$582.61 M	\$2.49 B
응	2019 Est. Miscellaneous Expenses	\$1.01 M	\$33.9 M	\$144.93 M
	2019 Est. Personal Care	\$724.28 K	\$24.11 M	\$103.07 M
<u></u>	2019 Est. Transportation	\$9.85 M	\$327.37 M	\$1.4 E



#### INITIAL AGENCY DISCLOSURE (OAR 863-015-215(4))

Consumers: This pamphlet describes the legal obligations of Oregon real estate licensees to consumers. Real estate brokers and principal real estate brokers are required to provide this information to you when they first contact you. A licensed real estate broker or principal broker need not provide the pamphlet to a party who has, or may be reasonably assumed to have, received a copy of the pamphlet from another broker. This pamphlet is informational only. Neither the pamphlet nor its delivery to you may be interpreted as evidence of intent to create an agency relationship between you and a broker or a principal broker.

#### **Real Estate Agency Relationships**

An "agency" relationship is a voluntary legal relationship in which a licensed real estate broker or principal broker (the "agent") agrees to act on behalf of a buyer or a seller (the "client") in a real estate transaction. Oregon law provides for three types of agency relationships between real estate agents and their clients:

Seller's Agent -- Represents the seller only.

Buyer's Agent -- Represents the buyer only.

Disclosed Limited Agent -- Represents both the buyer and seller, or multiple buyers who want to purchase the same property. This can be done only with the written permission of all clients.

The actual agency relationships between the seller, buyer and their agents in a real estate transaction must be acknowledged at the time an offer to purchase is made. Please read this pamphlet carefully before entering into an agency relationship with a real estate agent.

#### **Definition of "Confidential Information"**

Generally, licensees must maintain confidential information about their clients. "Confidential information" is information communicated to a real estate licensee or the licensee's agent by the buyer or seller of one to four residential units regarding the real property transaction, including but not limited to price, terms, financial qualifications or motivation to buy or sell. "Confidential information" does not mean information that:

- The buyer instructs the licensee or the licensee's agent to disclose about the buyer to the seller, or the seller instructs the licensee or the licensee's agent to disclose about the seller to the buyer; and
- The licensee or the licensee's agent knows or should know failure to disclose would constitute fraudulent representation.

#### **Duties and Responsibilities of a Seller's Agent**

Under a written listing agreement to sell property, an agent represents only the seller unless the seller agrees in writing to allow the agent to also represent the buyer.

An agent who represents only the seller owes the following affirmative duties to the seller, the other parties and the other parties' agents involved in a real estate transaction:

- To deal honestly and in good faith;
- To present all written offers, notices and other communications to and from the parties in a timely manner without regard to whether the property is subject to a contract for sale or the buyer is already a party to a contract to purchase; and
- To disclose material facts known by the agent and not apparent or readily ascertainable to a party.

A seller's agent owes the seller the following affirmative duties:

- To exercise reasonable care and diligence;
- To account in a timely manner for money and property received from or on behalf of the seller;
- 3. To be loyal to the seller by not taking action that is adverse or detrimental to the seller's interest in a transaction;
- To disclose in a timely manner to the seller any conflict of interest, existing or contemplated;
- To advise the seller to seek expert advice on matters related to the transaction that are beyond the agent's expertise;
- To maintain confidential information from or about the seller except under subpoena or court order, even after termination of the agency relationship; and
- Unless agreed otherwise in writing, to make a continuous, good faith
  effort to find a buyer for the property, except that a seller's agent is not
  required to seek additional offers to purchase the property while the
  property is subject to a contract for sale.

None of these affirmative duties of an agent may be waived, except (7). The affirmative duty listed in (7) can only be waived by written agreement between seller and agent.

Under Oregon law, a seller's agent may show properties owned by another seller to a prospective buyer and may list competing properties for sale without breaching any affirmative duty to the seller.

Unless agreed to in writing, an agent has no duty to investigate matters that are outside the scope of the agent's expertise, including but not limited to investigation of the condition of property, the legal status of the title or the seller's past conformance with law.

### Duties and Responsibilities of a Buyer's Agent

An agent, other than the seller's agent, may agree to act as the buyer's agent only. The buyer's agent is not representing the seller, even if the buyer's agent is receiving compensation for services rendered, either in full or in part, from the seller or through the seller's agent.

An agent who represents only the buyer owes the following affirmative duties to the buyer, the other parties and the other parties' agents involved in a real estate transaction:

- . To deal honestly and in good faith;
- To present all written offers, notices and other communications to and from the parties in a timely manner without regard to whether the property is subject to a contract for sale or the buyer is already a party to a contract to purchase; and
- To disclose material facts known by the agent and not apparent or readily ascertainable to a party.

A buyer's agent owes the buyer the following affirmative duties:

- To exercise reasonable care and diligence;
- To account in a timely manner for money and property received from or on behalf of the buyer:
- To be loyal to the buyer by not taking action that is adverse or detrimental to the buyer's interest in a transaction;
- To disclose in a timely manner to the buyer any conflict of interest, existing or contemplated;
- To advise the buyer to seek expert advice on matters related to the transaction that are beyond the agent's expertise;
- To maintain confidential information from or about the buyer except under subpoena or court order, even after termination of the agency relationship; and
- Unless agreed otherwise in writing, to make a continuous, good faith
  effort to find property for the buyer, except that a buyer's agent is not
  required to seek additional properties for the buyer while the buyer is
  subject to a contract for purchase.

None of these affirmative duties of an agent may be waived, except (7). The affirmative duty listed in (7) can only be waived by written agreement between buyer and agent.

Under Oregon law, a buyer's agent may show properties in which the buyer is interested to other prospective buyers without breaching an affirmative duty to the buyer.

Unless agreed to in writing, an agent has no duty to investigate matters that are outside the scope of the agent's expertise, including but not limited to investigation of the condition of property, the legal status of the title or the seller's past conformance with law.

#### Duties and Responsibilities of an Agent Who Represents More than One Client in a Transaction

One agent may represent both the seller and the buyer in the same transaction, or multiple buyers who want to purchase the same property, only under a written "Disclosed Limited Agency Agreement" signed by the seller and buyer(s).

Disclosed Limited Agents have the following duties to their clients:

- . To the seller, the duties listed above for a seller's agent;
- To the buyer, the duties listed above for a buyer's agent; and
- c. To both buyer and seller, except with express written permission of the respective person, the duty not to disclose to the other person:
  - That the seller will accept a price lower or terms less favorable than the listing price or terms;
  - ii. That the buyer will pay a price greater or terms more favorable than the offering price or terms; or
  - ii. Confidential information as defined above.

Unless agreed to in writing, an agent has no duty to investigate matters that are outside the scope of the agent's expertise.

When different agents associated with the same principal broker (a real estate licensee who supervises other agents) establish agency relationships with different parties to the same transaction, only the principal broker will act as a Disclosed Limited Agent for both the buyer and seller. The other agents continue to represent only the party with whom the agents have already established an agency relationship unless all parties agree otherwise in writing. The principal real estate broker and the real estate licensees representing either seller or buyer shall owe the following duties to the seller and buyer:

- 1. To disclose a conflict of interest in writing to all parties;
- To take no action that is adverse or detrimental to either party's interest in the transaction; and
- 3. To obey the lawful instructions of both parties.

No matter whom they represent, an agent must disclose information the agent knows or should know that failure to disclose would constitute fraudulent misrepresentation.

You are encouraged to discuss the above information with the licensee delivering this pamphlet to you. If you intend for that licensee, or any other Oregon real estate licensee, to represent you as a Seller's Agent, Buyer's Agent, or Disclosed Limited Agent, you should have a specific discussion with the agent about the nature and scope of the agency relationship. Whether you are a buyer or seller, you cannot make a licensee your agent without the licensee's knowledge and consent, and an agent cannot make you a client without your knowledge and consent.